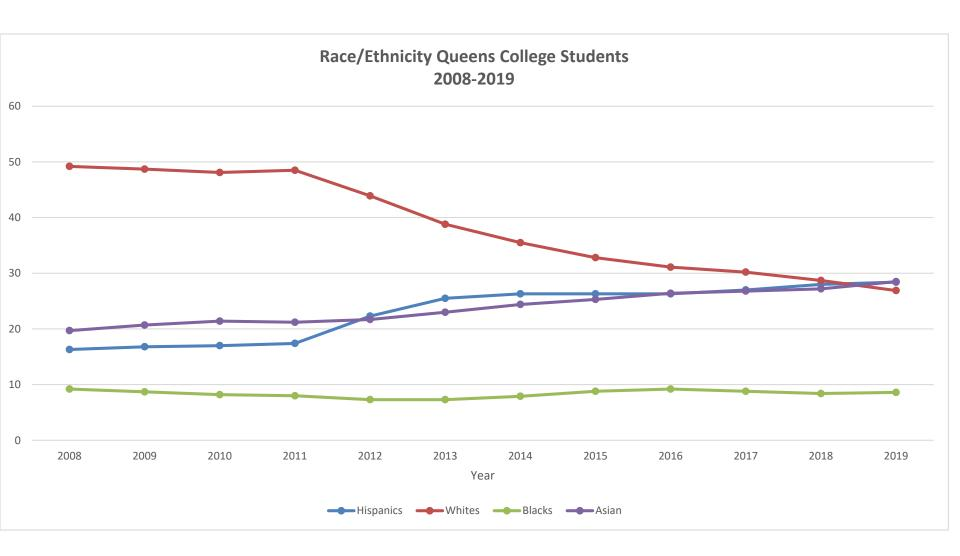


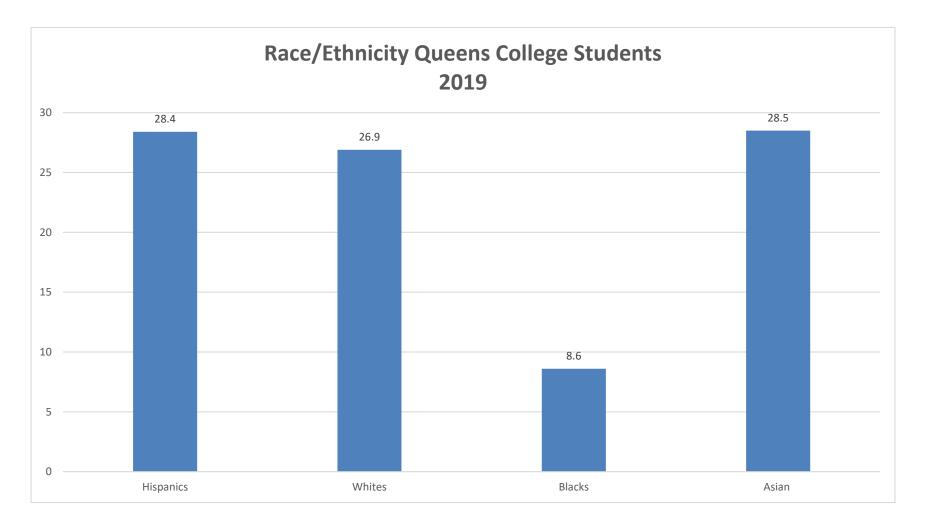
Latinx Student Profile at Queens College

Sara V. Hinojos Assistant Professor of Media Studies Latino/Latin American Studies Advisory Board Member Queens College: Academic Senate December 10th 2020

100 100 100 lotina latina_ atina ina. O Latina 0 O LATING IS AN ETHNICITY NOT A RACE.



HISPANIC SERVING INSTITUTE (HSI)



Total population: 19,923

28.4% of Hispanic students

- Country of Ancestry
 Countries of Birth - Dominican Republic • N=362 | 4.7% - Ecuador • N=293 | 3.8% - Colombia • N=281 | 2.7% – Puerto Rico • N=190 | 2.5% - Mexico • N=180 | 2.3%
 - Dominican Republic
 - N=117 | 4.2%
 - Ecuador
 - N=117 | 4.2%
 - Colombia
 - N=108 | 3.9%
 - Mexico
 - N=45 | 1.6%
 - Peru
 - N=43 | 1.6%

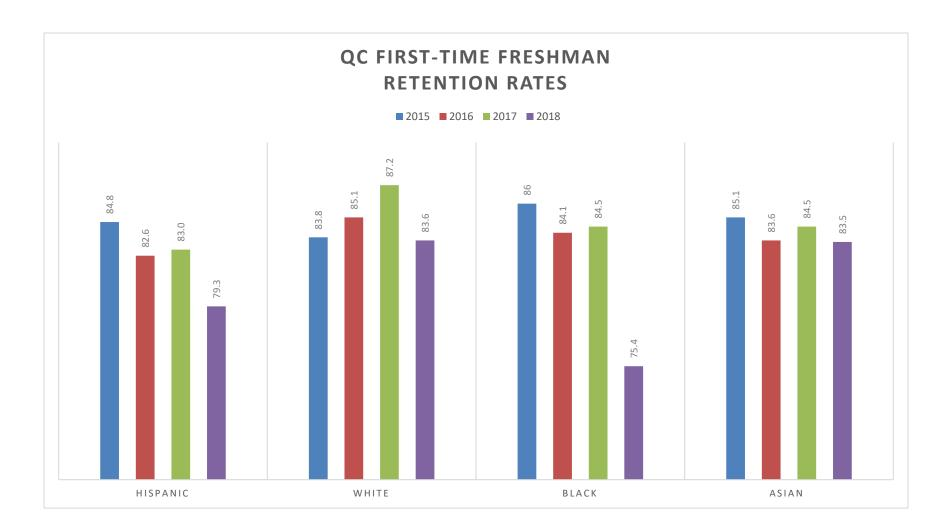
Popular Majors

Latinx Students

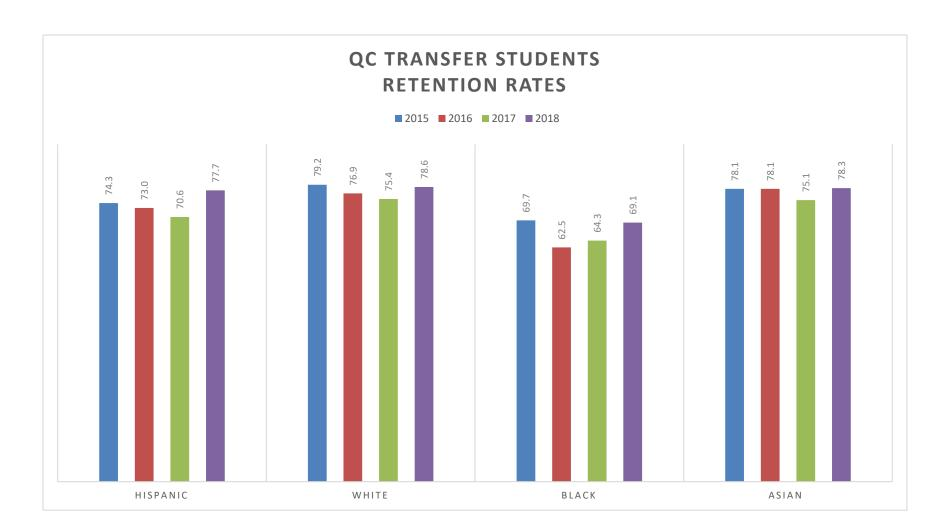
- 1. Psychology
 - N=763
- 2. Computer Science
 - N=403
- 3. Elementary & Early Childhood Education
 - N=375
- 4. Biology
 - N=255
- 5. Accounting
 - N=240

Across Campus
1. Psychology
2. Computer Science
3. Accounting
4. Elementary & Early Childhood Education
5. Biology

Retention Rates



Retention Rates



Challenges Latinx Students Face

- Economic
- 1st generation college students
- Legal status
- Institutional Support