

Step 4

Log in with your CUNY login credentials.



Web Applications Login

If you are logging into a University cloud service offering, such as Dropbox or Microsoft Office 365 for Education, you agree to abide by the terms in the CUNY Acceptable Use of University Data in the Cloud

Log in with your CUNY Login credentials:



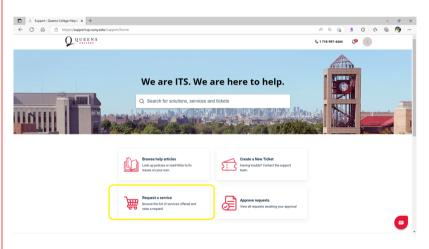
Forgot Password
New User
Forgot Username
Manage your Account

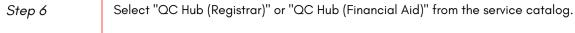
PROTECT YOUR PERSONAL INFORMATION AND PRIVACY

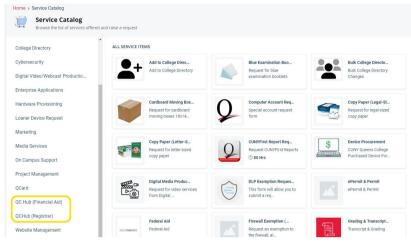
ONLY enter your CUNY Login password on CUNY Login websites (ssologin.cuny.edu and login.cuny.edu). NEVER share it with others or enter your CUNY Login password elsewhere without the approval of your campus IT department. More information on CUNY's policies regarding user accounts and credentials can be found in the Acceptable Use of Computer Resources Policy.

Step 5

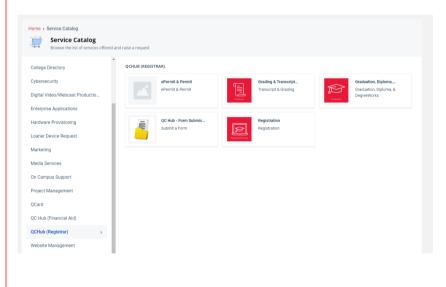
Select "Request a Service."





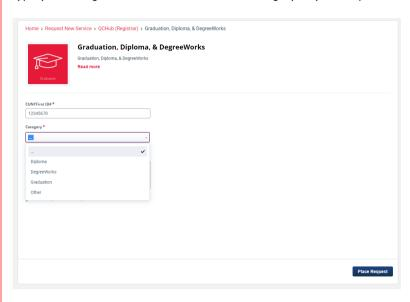


Step 7 Select the service you require.



Step 8

Type your 8-digit CUNY ID and select the category of your request.



Step 9

Enter the details needed to complete your request, attach a file if needed, and select "Place Request."

